
## D° STAINLESS**Steel**

## Stainless Steel Hinges and Latches



Fully Powder Coated – No Unfinished Surfaces




## **Latch Options — Standard and Contemporary**

- · All latches & hinges are fully powder coated
  - No unfinished surfaces
- Operates and locks on both sides of the gate
- Contemporary latch includes slide lock
- Side fixing legs for quick alignment, ease of installation
   & added fixing strength
- · Allows most padlock sizes Padlock not included
- Horizontally adjustable






## STAINLESS**Steel**



DDSHDNNA

Heavy Duty Hinge – Self-closing,
tension adjustable
Narrow to Narrow



DDSHDSS

Heavy Duty Hinge – No spring,
plain pivoting
Standard to Standard



**DDSHNNA**Regular Hinge – Self-closing,
tension adjustable
Narrow to Narrow



DDSHSN
Regular Hinge – No spring,
plain pivoting
Standard to Narrow



**DDSHSNA**Regular Hinge – Self-closing,
tension adjustable
Standard to Narrow



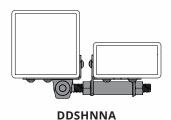
DDSHSS
Regular Hinge – No Spring,
plain pivoting
Standard to Standard



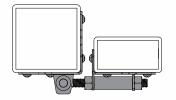
DDSL2 Standard Post Latch Standard to Narrow



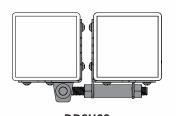
**DDSLM**Contemporary
Post Latch
Standard to Narrow



Narrow to Narrow



**DDSHSNA**Standard to Narrow



**DDSHSS**Standard to Standard



Standard to Narrow

CODE	MODEL / FEATURE	SIDE FIXING LEGS	GAP VARIANCE	COLOR	FASTENERS INCLUDED	SOLD AS
DDSHDNNA	Heavy Duty Hinge – Self-closing, tension adjustable	Narrow to Narrow	<sup>5</sup> /8" - 1 <sup>3</sup> /16" (16 - 30mm)	Black	Self-drilling 410 Stainless Steel	Pair
DDSHDSS	Heavy Duty Hinge – No spring, plain pivoting	Standard to Standard	5/8" - 2 3/8" (16 - 60mm)	Black	Self-drilling 410 Stainless Steel	Pair
DDSHNNA	Regular Hinge – Self-closing, tension adjustable	Narrow to Narrow	5/8" - 1 3/16" (16 - 30mm)	Black	Self-drilling 410 Stainless Steel	Pair
DDSHSN	Regular Hinge – No spring, plain pivoting	Standard to Narrow	<sup>5</sup> /8" - 1 <sup>3</sup> /4" (16 - 45mm)	Black	Self-drilling 410 Stainless Steel	Pair
DDSHSNA	Regular Hinge – Self-closing, tension adjustable	Standard to Narrow	5%" - 1 3/16" (16 - 30mm)	Black	Self-drilling 410 Stainless Steel	Pair
DDSHSS	Regular hinge – No Spring, plain pivoting	Standard to Standard	5/8" – 1 3/4" (16 – 45mm)	Black	Self-drilling 410 Stainless Steel	Pair
DDSL2	Standard Post Latch	Standard to Narrow	<sup>3</sup> ⁄ <sub>4</sub> " - 1 <sup>1</sup> ⁄ <sub>2</sub> " (19 - 38mm)	Black	Self-drilling 410 Stainless Steel	Each
DDSLM	Contemporary Post Latch	Standard to Narrow	<sup>3</sup> / <sub>4</sub> " - 2" (19 - 50mm)	Black	Self-drilling 410 Stainless Steel	Each
QB224	Q-Bolt 24" Stainless Steel Drop Rod Padlockable for Wood/Vinyl Gate	-	-	Black	Self-drilling 410 Stainless Steel	Each
QB240	Q-Bolt 40" Stainless Steel Drop Rod Padlockable for Wood/Vinyl Gate	-	-	Black	Self-drilling 410 Stainless Steel	Each











